



Constant Current LED Driver

Model Number AC25CD700AT2Q

Input Voltage: 120-277 VAC (310%)

Input Frequency: 50/60 Hz

Dimming: 5 to 100% **Surge Protection:** 2 Kv Side Mount/Leads Multi-Switching Current

PHYSICAL DIMENSIONS:

 Length:
 2.88"

 Width:
 1.43"

 Height:
 1.07"

 Mounting:
 2.68"

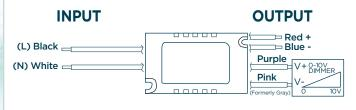
 Weight:
 0.15 lbs.



ELECTRICAL SPECIFICATIONS:

Output Power Max	Input Power	Input Current	Min. PF (full load)	Max. THD (full load)	Output Voltage	Output Current	T case Max.	Min. Starting Temps.	IP Rating	Dimming Protocol	Dimming Range	Efficiency Up To
25.2 W	28.6 W	0.27 A @ 120 V 0.11 A @ 277 V	>0.9	<20	24-36 V	700 mA 35%	75° C	0° C	20	0 to 10 V	5 to 100%	88%
18 W	20.5 W	0.19 A @ 120 V 0.08 A @ 277 V	>0.9	<20	24-36 V	500 mA 35%	75° C	0° C	20	0 to 10 V	5 to 100%	88%
12.6 W	14.7 W	0.14 A @ 120 V 0.06 A @ 277 V	>0.9	<20	24-36 V	350 mA 35%	75° C	0° C	20	0 to 10 V	5 to 100%	86%

WIRING:



Note: Gray (-) dimming wire has been changed to pink per the 2020 NEC section 410.69 and NEMA.

LEAD LENGTH:

Black	12"	Blue	6"	Purple	6"
White	12"	Red	6"	Pink	6"

APPROVED DIMMERS:

Lutron NTSTV-DV Leviton IP710 DL Lutron NFTV Watt Stopper ADF 120277

To order or consult with one of our engineers, contact us at: 800-375-6355 / aceleads.com



SAFETY & PERFORMANCE:

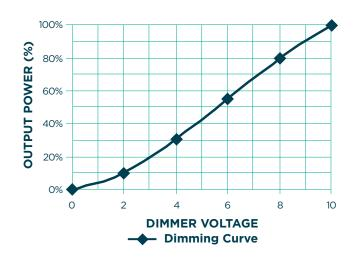
- Class P Listed
- · Class A sound rating
- No PCBs
- Open/Short Circuit Protection
- LED driver has a life expectancy of 50,000 hours at Tcase of ≤75°C
- Warranty: 5 yrs based on max case temp of 75°C*
- Input/Output Isolation
- Surge Protection (2 KV)
- · Dimming Curve on the next page
- Gray (-) dimming wire has been changed to pink per the 2020 NEC section 410.69 and NEMA.

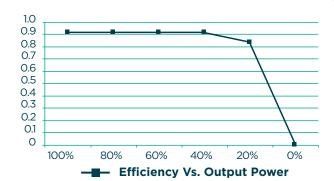
INSTALLATION:

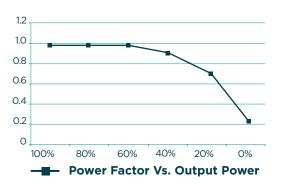
- LED drivers shall be installed inside electrical enclosures
- Max Remote installation distance is 33 ft
- 22 AWG 600V/105C tinned stranded copper lead-wires are required to use in installation

*ACE LEDS/AC LED Power Designs warrants to the purchaser that each LED Driver will be free from defects in material or workmanship for a period of 5 years from date of manufacture when operated at max case temp of up to ≤75°C when properly installed and under normal conditions of use. See <u>aceleds.com</u> for complete warranty policy.

PERFORMANCE METRICS: AC25CD700AT2Q









3401 Avenue D, Arlington, TX 76011 800-375-6355 • aceleds.com

Data is based upon tests performed by ACE LEDS in a controlled environment and representative performance. Actual performance can vary depending on operating conditions. Specifications are subject to change without notice.

All specifications are nominal unless otherwise noted.



