

CoreTech CRI80 Type C Lamp

Commercial Grade LED Lamp











Features & Benefits

- Advanced dimming with Pro-DIM technology: 0-10V and/or AB
- dimming
 No Polarity: lamp ends can be
- reversed
 Same wiring as fluorescent lamp/ballast system
 • UL 1598C for safety
- Full glass as fluorescent T5Smooth, Consistent Light
- Suitable for Dry and Damp Locations
- High CRI
- Instant on50,000 hours with no limitation on On/Off Cycles
 • Evaluated for use in totally
- enclosed, recessed luminaires, surface mount wall and ceiling luminaires, outdoor luminaires (open surface mount luminaires with compartment protection from weather)
- For use with Class 2 driver only5 Year Warranty

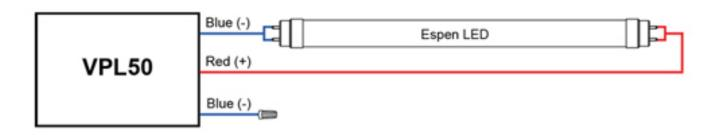
Specification Data

Model	Lamp Input Current	System Wattage	Lamp Wattage	Length	CRI	Initial Lumens	Lamp Efficacy (lm/W)	System Efficacy (lm/W)	Beam Angle	ССТ
L24T5/835/11G-XT	250mA	11	8	24"	82	1200	150	109	240	3500K
L24T5/835/11G-XT	360mA	12	9	24"	82	1300	145	108	240	3500K
L24T5/835/11G-XT	500mA	15	12	24"	82	1700	142	113	240	3500K

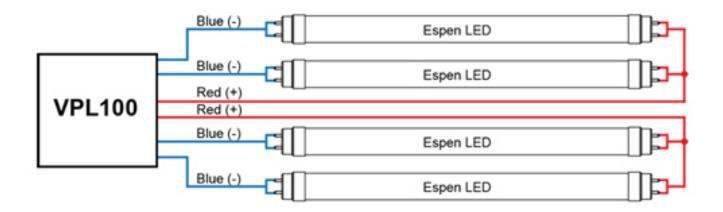
Wiring Diagram

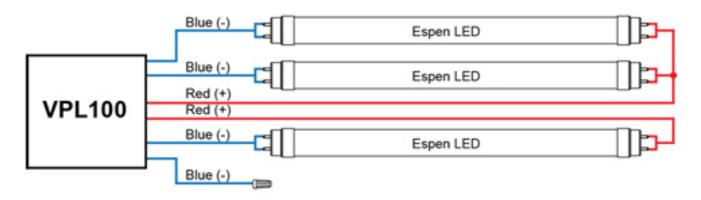












Dlc Information

Order Code	Lamp Input Current	DLC Product ID	DLC Product Model	DLC Version
L24T5/835/11G-XT	250mA	N/A	N/A	N/A
L24T5/835/11G-XT	360mA	N/A	N/A	N/A
L24T5/835/11G-XT	500mA	N/A	N/A	N/A

Specification data is based on tests performed in a controlled environment and represents relative performance. Actual performance can vary depending on operating conditions. Application and performance data subject to change without notice. All specifications are nominal unless noted otherwise.

Toll Free: (866) 933-7736 | Tel.: (562) 529-2938 | Fax: (562) 529-2978 | Email: info@espentech.com