

# **LED Sports Flood**

# **LSF Series**










#### **Features**

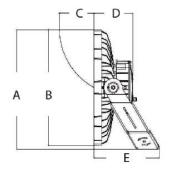
- Heavy duty, powder-coated, die-cast, aluminum housing
- LED driver easily accessible via door
- Light engine is thermally isolated from driver compartment
- UV stabilized polyester powder paint finish
- Rugged, weather tight design and 3G vibration ratings ensure durability even in harsh environments
- Horizontal and vertical aiming
- Glare shield included
- Four beam angle options to maximize performance: T3 (25°), T4 (30°), T5 (60°), T6 (90°)
- -40°C (-40°F) to 50°C (122°F) operating temp range
- 20kV surge protection standard
- 1–10V dimming driver standard
- L<sub>70</sub> is > 100k hours; L<sub>90</sub> is 42,000 hours
- ADC12 Aluminum
- 70<sup>+</sup> CRI
- 3G vibration rated
- 30" SJTW Cordset, 18AWG, 3 Conductor
- 0 ±90° rotatable bracket, 0.62" mounting hole




#### Description

LSF series is designed for outdoor sports lighting, a superior high output, high efficiency LED flood light, featuring a unique optical design that virtually eliminates glare with minimal impact on performance. It is available in a variety of flood distributions for lighting applications such as large areas, port and rail centers, interior and outdoor sports.

#### **Dimensions**



Α	23" (57.3 cm)				
В	Dia. 22" (55.4 cm)				
С	6" (16.5 cm)				
D	7" (18.6 cm)				
E	12" (31.3 cm)				
F	23" (58.1 cm)				



Loading						
Weight (lbs)	44					
EPA horizontal	3.3					
EPA 25° down	3.05					











Ordering information									
Model	Wattage	Input Voltage	Optical Distribution	CCT	Fixture Color	Surge	DLC ID (MV, HV)		
LSF		<b>MV</b> : 120–277V, 50/60 Hz <b>HV</b> :	<b>T3:</b> 25°, 64,400 lm		<b>BL:</b> Black	<b>2</b> : 20kV 10kA	S-CY8WHM, S-NFH8UL		
LED	C:		<b>T4</b> <sup>1</sup> : 30°, 73,600 lm	<b>5K:</b> 5000K			<sup>1</sup> Not listed		
Sports	460W		<b>T5:</b> 60°, 73,600 lm				S-I7NB1C, S-H6SM24		
Flood		200–480V, 50/60 Hz	<b>T6:</b> 90°, 73,600 lm				S-BRGZK5, S-JCI693		

## **Specification Sheet**

### **Construction of LSF Series**

- 1. Glare shield
- 2. Vertical adjustment
- 3. Light source: premium LEDs, system efficacy up to 155 lm/W
- 4. Driver housing
- 5. Die casting fixture body
- 6. Gasket
- 7. Premium, 1-10V dimmable, LED driver
- 8. Driver box cover
- 9. 0 ±90° rotatable bracket, 0.62" mounting hole



### **Photometry**

