



# KT-LED15T8-48GC-835-D/G3

T8 LED LAMP

## **DESCRIPTION**

15W T8 LED | 3500K | >83 CRI | High Efficiency

**LAMP TYPE:** Linear **BULB TYPE: T8 LED** BASE TYPE: G13 (Medium Bi-Pin) WATTAGE: 15W **COLOR TEMPERATURE: 3500K COLOR RENDERING INDEX (CRI):** >83 **WARRANTY:** 5 Years















### PRODUCT FEATURES

- Replacement for Conventional Fluorescent Lamp
- 50.000+ Hour Lifetime
- Approximately 40% More Energy Efficient that Standard F32T8 Lamps
- Environmentally Friendly: No Mercury Used
- Instant Startup
- Frosted Lens Eliminates Pixelation
- UL Classified; Listed on DLC Qualified Product List

- Operating Temperature: -20°C/-4°F to 45°C/113°F
- Integral Driver (Isolated), Eliminates the Need for External Driver or Ballast
- 110+ Lumens per Watt
- Improved Lamp Durability with Shatterproof Coated Glass, designed to pass drop tests of 6' on hard surface
- ETL Sanitation Listed NSF/ANSI Standard 2 Food Equipment, Splash Zone (Not for Direct Food Zone without additional fixture considerations)

### **OPERATING SPECIFICATIONS**

### **ELECTRICAL CHARACTERISTICS**

Input Voltage	Power Consumption	Power Factor	Input Current
120-277Vac	15W	>0.9	0.16A @ 120V 0.07A @ 277V

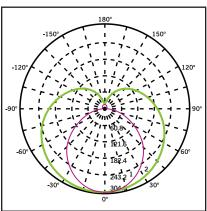
#### **RATED LIFE**

L70 (Hours)	50,000

### PHOTOMETRIC CHARACTERISTICS

Color Temperature (CCT)	3500K	
Luminous Flux	1800 lm	
Color Rendering Index (CRI)	>83	
Efficacy	117 lm/W	
Beam Angle	240°	
Visible Light Area	325°	

### POLAR CANDELA DISTRIBUTION



Maximum Candela = 1248.55 Located at Horizontal Angle = 0, Vertical Angle 0

- 1. Violet Vertical Plane through Horizontal Angles (90-270)
- 2. Green Vertical Plane through Horizontal Angles (0-180)



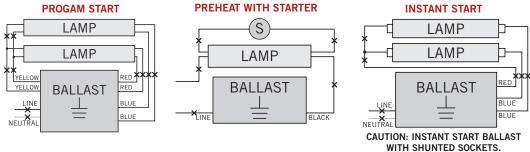


# KT-LED15T8-48GC-835-D /G3

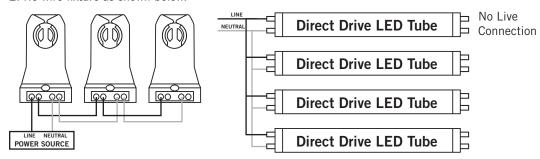
### WIRING DIAGRAMS

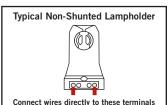
1. Cut all existing connections to ballast as shown below and remove ballast.

## **Typical Ballast Configurations:**



2. Re-wire fixture as shown below.





connect wires directly to these terminals

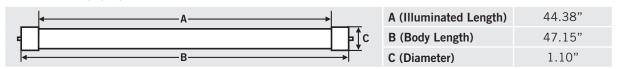
# CAUTION: Use only non-shunted lampholders.

Do not install product in a fixture with shunted lampholders (found in all fixtures using instant start ballasts). If the current lampholders are shunted, remove them and replace them with non-shunted lampholders. Make new connections directly to terminals as indicated above.

Keystone can provide any style replacement lampholders. Call us at 800-464-2680.

### PHYSICAL CHARACTERISTICS

### LAMP DIMENSIONS



NOMINAL LENGTH: 48" BASE TYPE: G13 (Medium Bi-Pin)

### ORDERING INFORMATION

ORDER CODE	PACKAGING STYLE	PACK QTY.	ITEM STATUS
KT-LED15T8-48GC-835-D /G3-CP	Carton Pack (Egg Crate Packaging)	25	Quick Ship
KT-LED15T8-48GC-835-D /G3-DP	Distributor Pack (Individual Cartons)	12	Quick Ship

## **CATALOG NUMBER BREAKDOWN**

