



KT-LED9T8-24G-835-DX2 /USA

T8 LED LAMP

DESCRIPTION

9W T8 LED | 3500K | > 83 CRI | High-Efficiency | Single- or Double-ended Wiring

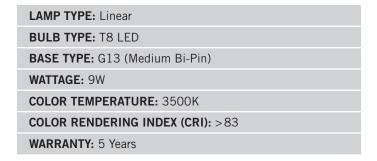














PRODUCT FEATURES

- Made in USA. BAA/TAA Compliant
- Replacement for conventional fluorescent lamp
- Single- or double-ended wiring
- · Frosted lens eliminates pixelation
- 50,000+ hour lifetime
- Instant startup

- Environmentally friendly: No mercury used
- Approximately 40% more energy efficient than standard F32T8 lamps
- Integral driver (isolated) eliminates the need for external driver or ballast
- 110+ lumens per watt
- Operating Temperature: -20°C/-4°F to 45°C/113°F
- UL Classified

OPERATING SPECIFICATIONS

ELECTRICAL CHARACTERISTICS

Input Voltage	Power Consumption	Power Factor	Input Current
120-277Vac	9W	>0.9	0.075A @ 120V 0.032A @ 277V

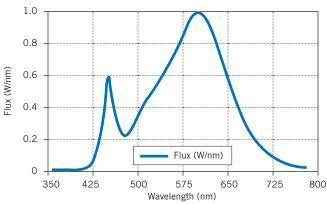
PHOTOMETRIC CHARACTERISTICS

Color Temperature (CCT)	3500K	
Luminous Flux	1100 lm	
Color Rendering Index (CRI)	>83	
Efficacy	122 lm/W	
Beam Angle	240°	
Visible Light Area	325°	

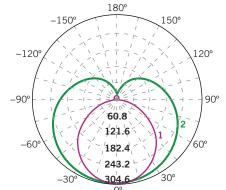
RATED LIFE

L70 (Hours)	50,000
L/U (Hours)	50,000

SPECTRAL DISTRIBUTION



POLAR CANDELA DISTRIBUTION



Maximum Candela = 1248.55 Located at Horizontal Angle = 0

Vertical Angle = 0

- 1 Violet Vertical plane through horizontal angles (90–270)
- 2 Green Vertical plane through horizontal angles (0-180)

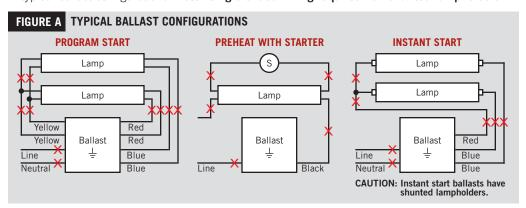




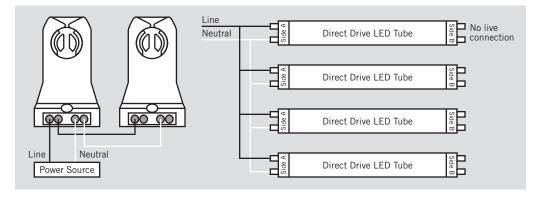
KT-LED9T8-24G-835-DX2 /USA

SINGLE-ENDED WIRING DIAGRAM

1. Cut all existing connections to ballast as shown below and remove ballast. See *Figure A* for typical ballast configurations. **Note: Single-ended wiring requires non-shunted lampholders.**



2. Rewire fixture as shown below.



TYPICAL NON-SHUNTED LAMPHOLDER

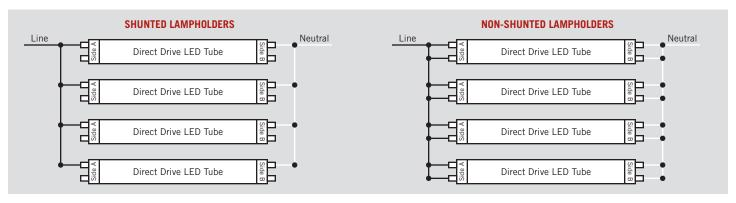
CAUTION: FOR SINGLE-ENDED WIRING USE ONLY NON-SHUNTED LAMPHOLDERS.

For Single-ended wiring, do not install product in a fixture with shunted lampholders (found in all fixtures using instant start ballasts). If the current lampholders are shunted, remove them and replace them with non-shunted lampholders. Make new connections directly to terminals as indicated above. Keystone can provide any style replacement lampholders. Call us at 800-464-2680.

DOUBLE-ENDED WIRING DIAGRAM

- 1. Cut all existing connections to ballast as shown below and remove ballast. See Figure A above for typical ballast configurations.
- 2. Re-wire fixture as shown below. For double-ended wiring, use either shunted or nonshunted lampholders.

NOTE: There should not be any exposed wires at the end of installation.








KT-LED9T8-24G-835-DX2 /USA

PHYSICAL CHARACTERISTICS



LAMP DIMENSIONS

A (Body Length)	23.22"	
B (Illuminated Length)	20.30"	
C (Diameter)	1.02"	

NOMINAL LENGTH: 24"

BASE TYPE: G13 (Medium Bi-Pin)

ORDERING INFORMATION

ORDER CODE	PACK QTY.	EASY CODE	UPC
KT-LED9T8-24G-835-DX2 /USA	25	ZBC-86	843654129341

CATALOG NUMBER BREAKDOWN

KT-LED9T8-24G-835-DX2 /USA

- 1 Keystone Technologies
- 2 LED Lamp
- 3 Wattage
- 4 Lamp Type
- 5 Nominal Length (Inches)
- 6 Glass Construction
- **7** 800 Series
- **8** Color Temperature
- 9 Single- or Double-Ended Wiring
- 10 Made in the USA