

Beyond LED CHIC Basket troffers offer uniform illumination and excellent energy savings when you replace traditional T5, T8, or T12 fluorescent troffers. Our CHIC troffers deliver soft, glare-free, ambient lighting in a popular center-basket design and is Wattage and CCT adjustable. The slim profile and energy-saving LED technology make CHIC the ideal choice for renovation or new construction.

### **Product Features**

- Up to 110 Lumens per watt
- Adjustable CCT 3000K / 4000K / 5000K
- Wattage Adjustable
- Input Voltage 100-277Vac 50-60Hz
- Available in 2x2' / 2x4'
- Beam Angle 120° Degree
- Glare free lighting with precision engineered diffuse
- Super slim design with durable construction

- 1-10V Dimmable
- Matte white paint finish
- Optional hanging mounting
- The entire fixture functions as a heat sink to keep the LEDs cooler to prolong the life of the light
- ETL & DLC Listed
- 5 Year warranty

SKU #	Model #	Wattage Adjustable	Lumens	CCT Adjustable	Dimming	Size	Housing	Input Voltage	Certifications
155910	BLT-TF22-Q01-S40- 3050	20W/30W/ 40W	4400Lm	3K/4K/5K	1-10V	2'X2'	White	100-277Vac	ETL & DLC
155911	BLT-TF24-Q01-S60- 3050	40W/50W/ 60W	6600Lm	3K/4K/5K	1-10V	2'X4'	White	100-277Vac	ETL & DLC

### SKU Number 155910

# Specifications

Parameter	Description	Value
	Model #	BLT-TF22-Q01-S40-3050
	Wattage Adjustable	20W / 30W / 40W
	Lumen	4400Lm
General	Lumen Efficacy	Up to 110LM/W
Performance	Color Temperature	3000к / 4000к / 5000к
	CRI (Ra)	>80
	Beam Angle	120° Degree
	Diffuser Type	PC
	Input Voltage	100-277Vac
	Frequency	50/60 Hz
Electrical	Dimming	1-10V Dimmable
Liectrical	Power Factor	≥0.9
	THD	<10%
	Driver Brand	Beyond LED
	Driver Model	ZS-FS40-680
	Operating Temperature	-20°C - 45°C
	Operating Humidity	<95%RH
	Storage Temperature	-20°C ~+65°C
Physical	Storage Humidity	<80%RH
	LED Brand	SANAN
	LED Type	SMD2835
	LED QTY	72Pcs
	Housing Material	Half PS+Half Alumium
Qualification	Housing Color	White
Quanteación	IP Rating	IP40
	Warranty	5 Year







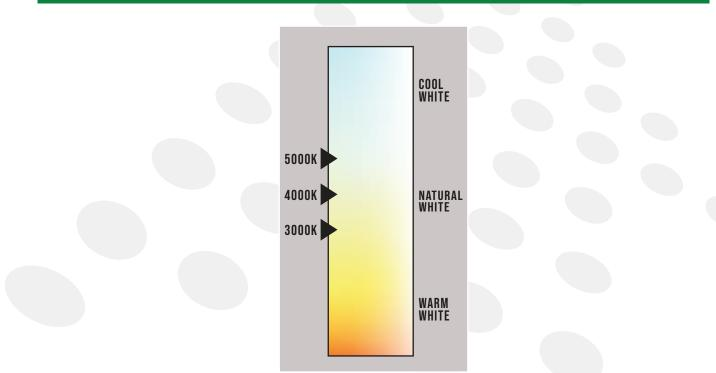
### SKU Number 155911

## **Specifications**

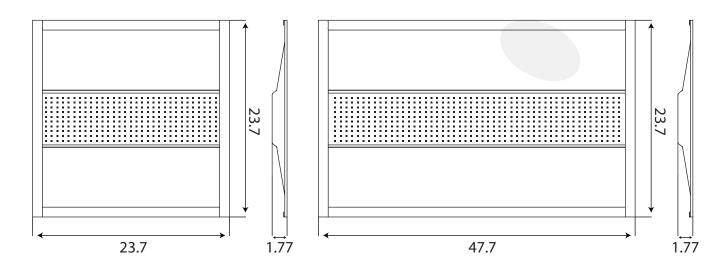
Parameter	Description	Value
	Model #	BLT-TF24-Q01-S60-3050
	Wattage Adjustable	40W / 50W / 60W
	Lumen	6600Lm
General	Lumen Efficacy	Up to 110LM/W
Performance	Color Temperature	3000K / 4000K / 5000K
	CRI (Ra)	>80
	Beam Angle	100° Degree
	Diffuser Type	PC
	Input Voltage	100-277Vac
	Frequency	50/60 Hz
Electrical	Dimming	1-10V Dimmable
	Power Factor	≥0.9
	THD	<10%
	Driver Brand	Beyond LED
	Driver Model	ZS-FS60-530
	Operating Temperature	-20°C - 45°C
	Operating Humidity	<95%RH
	Storage Temperature	-20°C ~+65°C
Physical	Storage Humidity	<80%RH
	LED Brand	SANAN
	LED Type	SMD2835
	LED QTY	144Pcs
	Housing Material	Half PS+Half Alumium
Qualification	Housing Color	White
Quanneation	IP Rating	IP40
	Warranty	5 Year



# Correlated Color Temperature (CCT)



### Dimensions



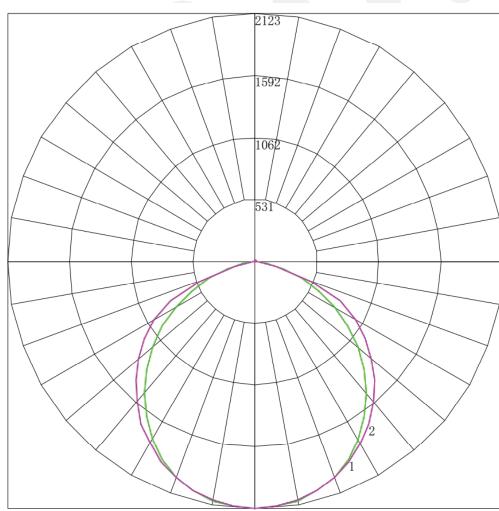
# LED CENTER BASKET TROFFERS







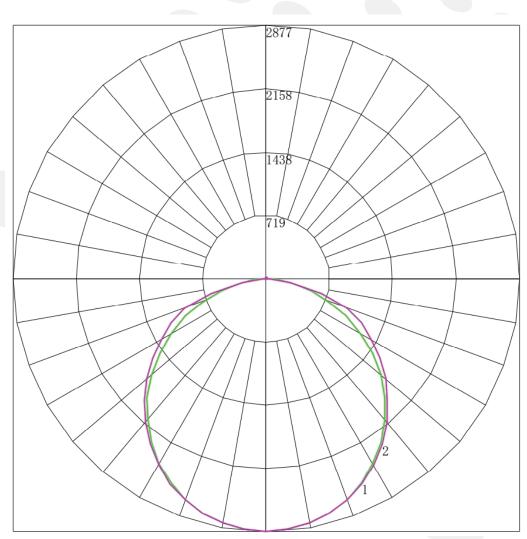
### Polar Curves of 3000K (SKU: 155910)



Maximum Candela =2123.31 Located at horizontal angle = 0, vertical angle = 0 #1 - Vertical Plane Through Horizontal Angles (0 - 180) # 2 - Vertical Plane Through Horizontal Angles (90 - 270)



### Polar Curves of 3000K (SKU: 155911)



Maximum Candela =2876.733 Located At Horizontal Angle = 0, Vertical Angle = 0 # 1 - Vertical Plane Through Horizontal Angles (0 - 180) # 2 - Vertical Plane Through Horizontal Angles (90 - 270)



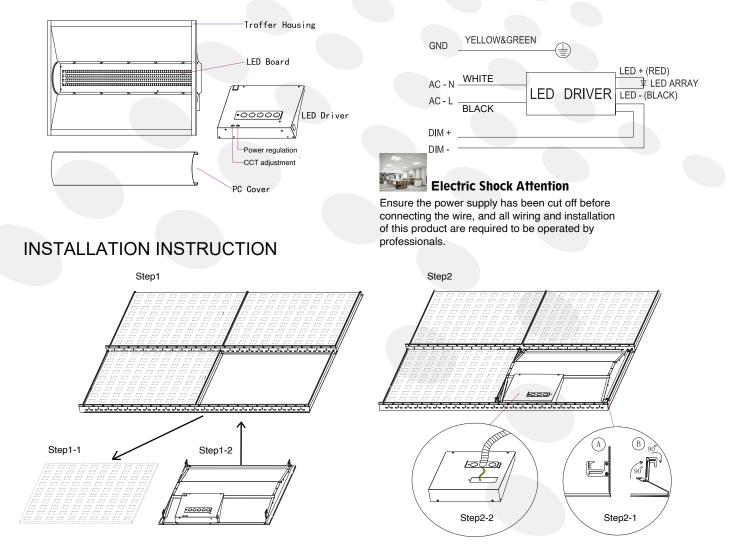






### Installation

### WIRING DIAGRAM



- Step 1: Make sure of all the power is off before installing. Remove the one ceiling tile that you need to install light fixture on. Then place the light fixture on the T-bar carefully and make sure it is correctly in place and secure.
- Step 2: Lift the 4 buckles on the back of the panel up by 90° then bend the top part of the buckles 90° towards the direction where you can anchor the light fixture to the T-bar.

Step 3: Open the driver's junction box and connect the AC wire to the driver correctly (L=black & N=white)

### Warning:

Ensure the power supply has been cut off before connecting the wire, and all wiring and installation of this product are required to be operated by professionals.




### Package

	Carton Size	Qty / Carton	Net Weight / Carton	Gross Weight / Carton
Outer box	24.8 x 9.8 x 24.8	4 Pcs	15.5 LBS	18.8 LBS

### Warranty

### 5 Year Warranty

## Application









# Application



