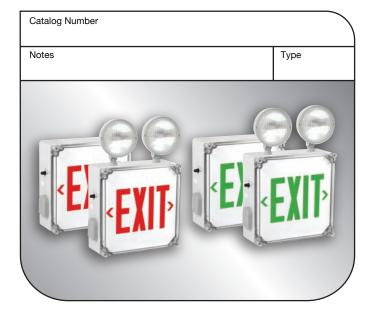


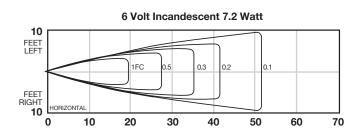
Wet Location Exit and Combination Unit Specification

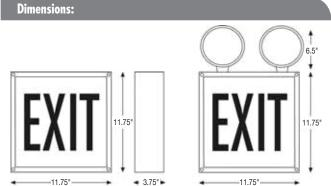
LED Exit Signs 120 or 277 Voltage, Wet Location

Features and Benefits:

- ABS, corrosion-resistant UV stabilized enclosure
- Universal 120/277 VAC operation
- Removable directional indicators
- Extremely low operating costs
- 80-year light source life expectancy
- Meets NFPA Life Safety 101, NEC, OSHA, local and state codes
- Wet location listed
- Wet location 0°C to 40°C
- Suitable for indoor or outdoor applications
- 23500 & 23501 are NEMA 4 rated







		11./5"	•	■ 3./5" ■	11.	/5"
Warranties & Compliances:	Item#	Description	LED Color	Voltage Input	Lamp Type	Emergency Operation (minutes)
	Ordering Information:					
ÜL)us	23500	Red Wet Location Single Face LED with Battery Back-up	Red	120/277	LED	90
NFPA® NATIONAL FIRE PROTECTION ASSN.	23501	Green Wet Location Single Face LED with Battery Back-up	Green	120/277	LED	90
	23504	Red LED Wet Location Single Face Combo with Battery Back-up	Red	120/277	LED+ 7.2W 6V	90
	23505	Green LED Wet Location Single Face Combo with Battery Back-up	Green	120/277	LED+ 7.2W 6V	90
Ni-Cd battery YEAR	Accessories:					
WARRANTY	20732	Replacement Battery Ni-Cd 4.8V 1000mAh				
Unit YEAR WARRANTY	20733	Replacement Battery Ni-Cd 6V 4500mAh				
	939	Replacement Lamp 6V 0.9A T5 Wedge				
LED Strip						



YEAR WARRANTY